



FLONET FN50xx.1

Electromagnetic flow meters FLONET FN50xx.1 are mainly intended for flow measuring section of measurement in heat or cold systems or simpler for flow measurement of liquids in technological applications. The condition of measurement flow rate is minimum required electrical conductivity of the medium. They meet the most demanding requirements on high measurement accuracy, long-term stability and hygienic standard. The meter sensor has no movable mechanical parts and its inclusion in the piping system will have no effect on the hydraulic or pressure flow conditions. For transfer information of measured volume and the possibility of evaluating the current flow rate are flow meters equipped a pulse output.

METER SPECIFICATION

nominal diameter / size	flanged DN15 to DN800 / 1/2" to 32"; wafer DN25 to Dn200 / 1" to 8"
nominal pressure [bar / psi]	10, 16, 40 (related to diameter) / 150, 300, 600 (related to size)
min. conductivity of measured liquid	20μS/cm, on agreement with the manufacturer down to 5μS/cm
electrode material	Stainless steel, grade 1.4571 (316Ti), Hastelloy C276, Titanium, Tantalum, Platinum-Rhodium (PtRh10)
sensor lining	soft rubber, hard rubber, rubber for drinking water, PTFE, E-CTFE
design version	compact or with remote electronic unit
piping connection	flanges or wafer
max. temperature of measured liquid	up to 150°C (302°F), depending on sensor lining
measurement accuracy: - measurement of heat and cold - technological applications	according to EN 1434, class. accuracy 2 $\pm 1~\%$ to 0.5 to 100 $\%~q_{_{\rm S}}$ $\pm 0.5~\%$ to 5 to 100 $\%~q_{_{\rm S}}$ $\pm 0.2~\%$ to 10 to 100 $\%~q_{_{\rm S}}$ (surcharge)
measuring range	0.05 to 10 m/s
power consumption	6 VA max.
pulse output	1ml/imp. to 1000 m³ /imp. with galvanic isolation T _{imp} = 100 ms, max. frequency 5 Hz
ambient temperature	-5°C to 55°C (23° to 131°F)
power supply	90 - 264 VAC /47 to 440 Hz
protection class	IP 65

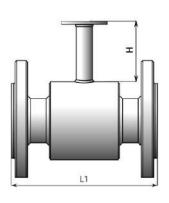
DESIGN VERSION, CONFIGURATION AND TYPE DESIGNATION

•					
design version	COMPACT	REMOTE	SENSOR	H [mm]	APPLICATION
type designation - flanged	FN5030.1	FN5031.1	ISX.MXX	104	for heat
- wafer	FN5040.1	FN5041.1	IS0.MXX	104	meters
type designation - flanged	FN5010.1	FN5011.1	ISX.1XX	97	for cold met.
- wafer	FN5020.1	FN5021.1	IS0.1XX	97	and other appl.

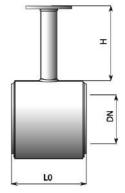
RATED INTERNAL DIAMETER AND SENSOR LENGTH [mm]

			_						_				
pressure	40 b	ar	16 bar				10 bar				6 bar		
diameter [mm]	20	25-50	65-80	100	125	150	200	250	300	350	400-600	700	800
L1 [mm]	200	200	200	250	250	300	350	450	500	550	600	700	800
L0 [mm]	74	104	104	104	134	134	219	_	_	-	-	-	-

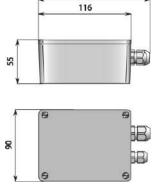
FLANGED VERSION



WAFER VERSION



ELECTRONIC UNIT





ELIS PLZEN a. s., LUCNI 15 P. O. BOX 126, 304 26 PLZEN CZECH REPUBLIC Phone: +420 377 517 711 FAX: +420 377 517 722 e-mail: <u>sales@elis.cz</u> <u>Http://www.elis.cz</u> WELKO Av. Providencia 2330, Of. 63 +56 9 3174 3870 / +56 9 3427 0017 ventas@welko.cl - www.welko.cl